osh Beaver
The Nichols Company
704.373.9797 (Office) • 704.373.9798 (Fax)
Josh@thenicholscompany.com
www.thenicholscompany.com
600 Queens Rd. Charlotte, NC 28207

Available Retail or Office For Lease



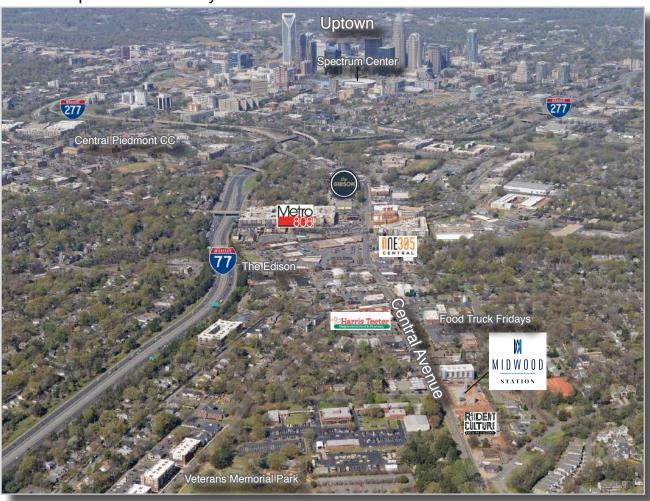
M MIDWOOD

STATION

2007 Central Avenue | Charlotte, NC 28205

ABOUT

Located in the Plaza Midwood area of Charlotte, Midwood Station is a boutique, mixed-use development that includes 97 residential units and approximately 4,445 SF of commercial space. The development is within walking distance to numerous retail shops and restaurants. It is approximately 1 mile east of Uptown and easily accessible from the interstates.



SITE ATTRIBUTES

- +/- 4,445 RSF of Ground Floor Office or Retail Space
- Zoning: MUDD
- Exterior Signage Opportunities Available
- 12 Bike Spaces
- 123 Surface Parking Spaces (Including 10 On-Street Spaces)
- 97 Residential Units
- Front Setback: 14' From Curb
- Ceiling Height for Commercial Spaces: 9-12'
- Building Height: 50'

• Delivery: Q1 2018

Lease Rate: \$27/ SF NNN

PLAZA MIDWOOD

Plaza Midwood is located about 1 mile east of Uptown Charlotte. Known for its eclectic vibe, it has a mix of art galleries, locally owned shops and restaurants. Recent years have seen its resurgence as a residential neighborhood as well, with numerous multi-family residential communities underway. Read more here: http://plazamidwood.org



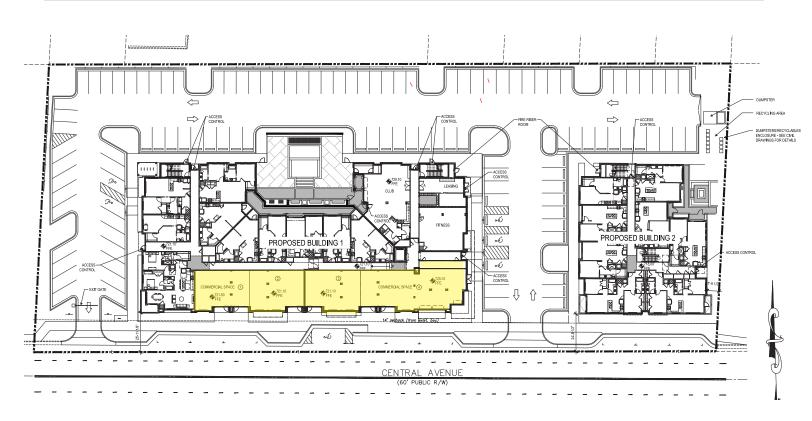
DEMOGRAPHICS

	<u> 1 Mile</u>	3 Mile	<u> 5 Mile</u>
Average HH Income	\$88,020	\$83,039	\$71,209
Total Population	9,276	89,189	207,335
Daytime Population	15,918	218,781	413,964

Traffic Counts: 30,000 VPD on Central Avenue



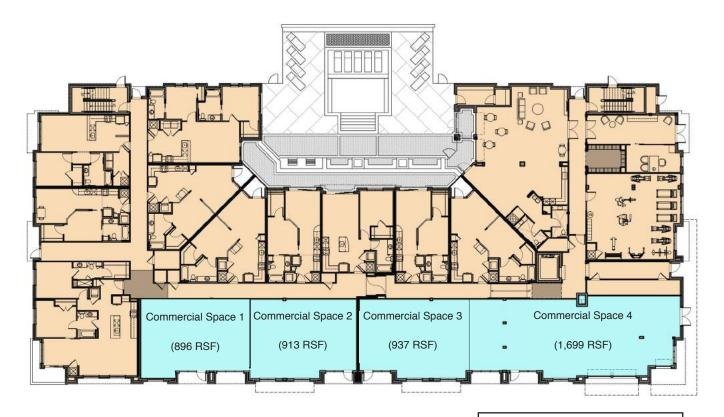
SITE PLAN





Vimeo of Area and Site: https://vimeo.com/channels/nichols/121645335

FLOOR PLAN



Available: Suite 1: 896 RSF - 9-10' Ceiling Suite 2: 913 RSF, 9-10' Ceiling Suite 3: 937 RSF 9-10' Ceiling Suite 4: 1,699 RSF 10-11' Ceiling

SITE



ELEVATIONS

Central Street Elevation



Corner Restaurant Front Elevation



Corner Restaurant Side Elevation



RESIDENT CULTURE BREWING

Resident Culture Brewing is a planned 14,000 SF brewhouse and taproom that will be located next to Midwood Station.

Highlights of the Brewery Include:

- 4,000 SF Indoor Taproom
- 15 Barrel Brewhouse
- +/- 500 SF Private Event Space
- Game Area
- 3,500 SF Beer Garden








JFor more information please contact: Josh Beaver Josh@TheNicholsCompany.com 704.373.9797





Site Progress as of June 2017

